

Intel® Dialogic® D/4PCIU Voice Board and Intel® Dialogic® D/4PCIUF and D/4PCIU4S Combined Media Boards

Four-Port Voice, Fax, and Speech Processing for Small and Medium Enterprise Applications

The four-line Intel® Dialogic® D/4PCIU, D/4PCIUF, and D/4PCIU4S voice and combined media boards are ideal for small- and medium-sized enterprise computer telephony (CT) applications that require high-performance, cost-aggressive voice and fax processing, but don't require the large-scale system sophistication of SCbus- or CT Bus-based

Features




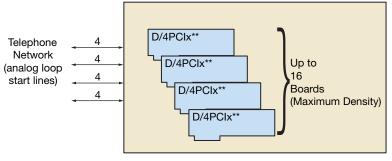
Intel in Communications

Supports up to four channels of Reduces the number of boards per system DSP-based onboard fax (D/4PCIUF only) Supports up to four channels of CSP1 A flexible speech processing technology, coupled with efficient drivers, off-loads critical real-time signal processing in speech-enabled applications to onboard DSPs. Reduces system latency, increases recognition accuracy, and improves overall system response time for speech solutions (D/4PCIU4S only). Universal PCI edge-connector Compatibility with 3.3 V and 5.0 V bus signals enables deployment in a wide variety of PCI chassis from popular manufacturers Expands an application's ability to serve several A variety of country-specific approvals global market segments Supports G.726 and GSM coders Implement unified messaging applications that meet VPIM standards Voice coding on a channel-by-channel basis Allows for optimal tradeoff in disk storage and voice quality Half-size PCI form factor Build cost-effective systems using the most

up-to-date industry-standard chassis.

Benefits





**This can be a D/4PCIU, D/4PCIUF, or a D/4PCIU4S board.

Figure 1. Configuration Example

products. The boards use the same application programming interface (API) as their predecessor (D/4PCI), making it easy to scale existing applications to take advantage of their power and features. The boards have improved voice quality and automatic gain control (AGC), so even the weakest telephone signals can be

Board	Features
D/4PCIU	Voice only
D/4PCIUF	Voice + fax
D/4PCIU4S	Voice + speech (CSP)

recorded and replayed with complete clarity.

The D/4PCIU, D/4PCIUF, and D/4PCIU4S boards use the latest digital signal processor (DSP) voice processing technology, making it ideal for server-based CT systems particularly under Windows* and Linux* operating systems. These boards give Windows NT*, Windows XP*, and Windows 2000, as well as Linux application developers, a powerful platform for creating sophisticated interactive voice response (IVR) applications for the smalland medium-sized enterprise market segment. Caller ID support lets applications such as IVR receive calling party information via a telephone trunk line. Caller ID is supported for North America (CLASS protocol), the United Kingdom (CLI protocol), and in Japan (CLIP protocol).

The Global Dial Pulse Detection (DPD) algorithm is available for these boards, enabling applications to be deployed in countries with limited dual-tone multifunction (DTMF, touch-tone) telephone service. Global DPD is

optimized for a number of countries and provides superior dial-pulse detection.

With all of these advanced features in a half-size PCI board footprint, the D/4PCIU, D/4PCIUF, and D/4PCIU4S boards are perfect for client or small server system development. The boards offer enhanced DSP power and memory capacity that provides a base level of performance for today's requirements, as well as the "head room" for future application expansion via software-based technologies.

Configurations

Use the Intel Dialogic D/4PCIU, D/4PCIUF, and D/4PCIU4S voice and combined media boards to build sophisticated messaging and IVR systems with optional technologies such as Global DPD and PBX Expert. The boards share a common hardware and firmware architecture with other Intel Dialogic voice, fax, and speech processing boards for maximum flexibility and scalability. More ports and new features can be added to a solution while protecting your original investment in hardware and application code. Applications can be ported to higher line density platforms with only minimum modifications.

These boards install in computers (PC platforms based on Pentium® processors) and provides everything required for building integrated, non-CT Bus voice solutions, scalable from four to 64 ports (see Figure 1).

Applications

- Networked voice messaging
- Automated attendant
- IVR
- Enhanced messaging

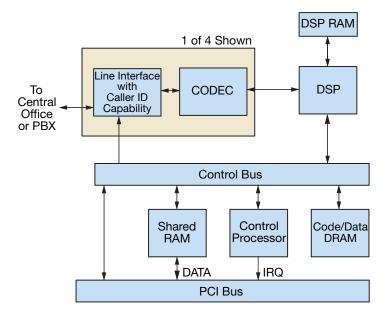


Figure 2. Functional Description

Software Support

The Intel Dialogic D/4PCIU, D/4PCIUF, and D/4PCIU4S voice and combined media boards are supported by System Software and Software Development Kits (SDKs) for Windows NT, Windows XP, Windows 2000, and Linux operating systems. The SDKs contain all the documentation, demonstration code, and tools necessary for developing complex multichannel applications.

Functional Description

The Intel Dialogic D/4PCIU, D/4PCIUF, and D/4PCIU4S voice and combined media, boards build on a dual-processor architecture that combines the signal processing capabilities of a DSP with the decisionmaking and data movement functionality of a generalpurpose control microprocessor by using faster processors and considerably more memory. This dual-processor approach offloads many low-level decision-making tasks from the host computer, thus enabling easier development of more powerful applications. This architecture handles real-time events, manages data flow to the host PC for faster system response time, reduces host PC processing demands, processes DTMF and telephony signaling, and frees the DSP to perform signal processing on the incoming call.

Each of the four loop start interfaces receives analog voice and telephony signaling information from the telephone network (see Figure 2). Each telephone line interface uses reliable, solid-state hook switches (no

mechanical contacts), and provides an on-hook path for ring detection. Each interface also incorporates circuitry that protects against high-voltage spikes and adverse network conditions and lets applications go off-hook any time during ring cadence without damaging the board.

Part of the telephone interface for the D/4PCIU, D/4PCIUF, and D/4PCIU4S boards includes an on-hook audio path that detects Caller ID information. Depending on the level of service offered by the local telephone provider, Caller ID can include the date, time, caller's telephone number, and in some enhanced Caller ID environments, the name of the person calling. The on-hook audio path can also detect touch-tones while the line is on-hook. This capability lets the boards operate behind private branch exchanges (PBXs) that require on-hook touch-tone detection for their signaling.

Inbound telephony signaling (ring detection and loop current detection) are conditioned by the line interface and routed via a control bus to the control processor. The control processor responds to these signals, informs the application of telephony signaling status, and instructs the line interface to transmit outbound signaling (on-hook/off-hook) to the telephone network.

The audio voice signal from the network is bandpass filtered and conditioned by the line interface and then applied to a COder/DECoder (CODEC) circuit. The CODEC filters, samples, and digitizes the inbound analog audio signal and passes this digitized audio signal to a Motorola* DSP.

Datasheet Intel® Dialogic® D/4PCIU Voice Board and Intel® Dialogic® D/4PCIUF and D/4PCIU4S Combined Media Boards

Based on Springware firmware loaded in DSP RAM, the DSP performs the following signal analysis and operations on this incoming data:

- Uses AGC to compensate for variations in the level of the incoming audio signal. The D/4PCIU, D/4PCIUF, and D/4PCIU4S boards also include special circuitry to detect and amplify extremely weak line signals due to harsh telephone line conditions or back-to-back local loops often found in 800 (toll-free) service environments.
- Applies an adaptive differential pulse code modulation (ADPCM) or pulse code modulation (PCM) algorithm to compress the digitized voice and save disk storage space
- Detects the presence of tones DTMF, MF, or an application-defined single- or dual-frequency tone
- Uses silence detection to determine when the line is quiet and the caller is not responding

For outbound data, the DSP performs the following operations:

- Expands stored, compressed audio data for playback
- Adjusts the volume and rate of speed of playback upon application or user request
- Generates tones DTMF, MF, or any applicationdefined general-purpose tone

The dual-processor combination also performs the following outbound dialing and call progress monitoring:

- Transmits an off-hook signal to the telephone network
- Dials out (places an outbound call)
- Monitors and reports results
 - Line busy or congested
 - Operator intercept
 - Ring, no answer
 - Or if the call is answered, whether answered by a person, an answering machine, a facsimile machine, or a modem

When recording speech, the DSP can use different digitizing rates from 24 Kb/s to 64 Kb/s as selected by the application for the best speech quality and most efficient storage. The digitizing rate is selected on a channel-by-channel basis and can be changed each time a record or play function is initiated. The popular 11 kHz, 8-bit linear multimedia WAVE format is also supported on the D/4PCIU, D/4PCIUF, and D/4PCIU4S boards.

Outbound processing is the reverse of inbound processing. The DSP processed speech is transmitted by the control microprocessor to the host PC for disk storage. When replaying a stored file, the microprocessor receives the voice information from the host PC and passes it to the DSP, which converts the file into digitized voice. The DSP sends the digitized voice to the CODEC to be converted into analog voice and then to the line interface for transmission to the telephone network.

The on-board microprocessor controls all operations of the D/4PCIU, D/4PCIUF, and D/4PCIU4S boards via a local bus and interprets and executes commands from the host PC. This microprocessor handles real-time events, manages data flow to the host PC to provide faster system response time, reduces PC host processing demands, processes DTMF and telephony signaling before passing them to the application, and frees the DSP to perform signal processing.

Communications between this microprocessor and the host PC is via the shared RAM that acts as an input/ output buffer and thus increases the efficiency of disk file transfers. This RAM interfaces to the host PC via the PCI bus. All operations are interrupt-driven to meet the demands of real-time systems. All D/4PCIU, D/4PCIUF, and D/4PCIU4S boards installed in the PC share the same interrupt line. When the system is initialized, Springware firmware is downloaded from the host PC to the on-board code/data RAM and DSP RAM to control all board operations. This downloadable firmware gives the board all of its intelligence and enables easy feature enhancement and upgrades.

Technical Specifications

Number of ports 4 Max. boards/system 16

Analog network interface On-board loop start interface circuits

Microprocessor Intel® 80C186 @ 34.8MHz

Motorola* DSP56303 @ 100 MHz w/256 K x 24 private SRAM Digital signal processor

Host Interface

Bus compatibility PCI (complies with PCISIG Bus Specification, Rev. 2.1)

PCI bus speed 33 MHz max. Shared memory 32 KB page

Base addresses Selected by PCI BIOS

Interrupt level One IRQ (IntA) shared by all boards

Telephone Interface

Trunk type Loop start

Impedance 600 Ohm for D/4PCIU. Matching complex impedance specified in TBR-21

for D/4PCIU-EURO.

Ring detection 15 Vrms min., 15 Hz to 68 Hz

Loop current range 20 mA to 120 mA, DC (polarity insensitive) Crosstalk coupling -80 dB at 3 kHz channel-to-channel

300 Hz to 3400 Hz ±3 dB (transmit and receive) Frequency response

Connector Four RJ-11

Environmental Requirements

+5 VDC 650 mA

0° C to +50° C Operating temperature -20° C to +70° C Storage temperature

Humidity 8% to 80% noncondensing Form factor Universal slot (5 V or 3.3 V)

PC AT (PCI)

6.9 in. (17.25 cm) long 0.75 in. (1.875 cm) wide

3.85 in. (9.625 cm) high (excluding edge connector)

Approvals

Safety and EMC Certifications

Canada ICES-003 Class A

CSA 60950 ULc File E96804

Europe EN60950

EN55022 EN55024

VCCI Class A Japan

US FCC Part 15 Class A UL 60950 UL File E96804

International IEC60950 CISPR 22 CISPR 24

Datasheet Intel® Dialogic® D/4PCIU Voice Board and Intel® Dialogic® D/4PCIUF and D/4PCIU4S Combined Media Boards

Technical Specifications (cont.)

Telecom A	Approvals
-----------	-----------

United States EBZKX07BD4PCIU Canada IC:885A-D4PCIU European Union DoC 3/21/2003

> For specific country approval designation, see the Intel Communications Systems Products Global Product Approvals listing at

http://resource.intel.com/globalapproval/globalapproval.asp or contact

your Authorized Distributor.

Reliability/Warranty

Estimated MTBF 434,000 hours per Telecordia Issue 1, Method 1 Case 1

Warranty Intel® Telecom Products Warranty Information at

http://www.intel.com/network/csp/products/3144web.htm

Springware Technical Specifications

Facsimile (available on	D/4PCIUF only)					
·	Fax compatibility	ITU-T G3 compliant (T.4, T.30), and ETSI NET/30 compliant				
	Data rate	14,400 b/s (v.17) send 9600 b/s receive				
	Variable speed selection	Automatic step-down to 12,000 b/s, 9600 b/s, 7200 b/s, 4800 b/s, and lower				
	Transmit data modes	MH (Modified Huffman) MR (Modified Read)				
	Receive data modes	MH, MR				
	File data formats	TIFF/F (Tagged Image File Format) for transmit/receive MH and MR				
	ASCII-to-fax conversion	Host-PC-based conversion Direct transmission of text files All Windows fonts supported Page headers generated automatically				
	Error correction	Detection, reporting, and correction of faulty scan lines				
	Image widths	8.5 in. (21.5 cm) 10 in. (25.4 cm) 11.9 in. (30.2 cm)				
	Image scaling	Automatic horizontal and vertical scaling between page sizes				
	Polling modes	Normal and turnaround				
	Image resolution	Normal (203 pels/in. x 98 lines/in.; 203 pels/2.5 cm x 98 lines/2.5 cm) Fine (203 pels/in. x 196 lines/in.; 203 pels/2.5 cm x 196 lines/2.5 cm)				
	Fill minimization	Automatic fill bit insertion and stripping				
Audio Signal						
Addio Signal	Receive range	-50 dBm to -13 dBm (nominal), for average speech signals** configurable by parameter [↑]				
	Automatic gain control	Application can enable/disable. Above –30 dBm results in full scale recording, configurable by parameter [†] .				
	Silence detection	−40 dBm nominal, software adjustable [†]				
	Transmit level (weighted average)	-9 dBm nominal, configurable by parameter [↑]				
	Transmit volume control	40 dB adjustment range, with application-definable increments				
Frequency Response						
	24 Kb/s	300 Hz to 2600 Hz ±3 dB				
	32 Kb/s	300 Hz to 3400 Hz ±3 dB				
	48 Kb/s	300 Hz to 2600 Hz ±3 dB				
	64 Kb/s	300 Hz to 3400 Hz ±3 dB				
Audio Digitizing						
Audio Digitizing	13 Kb/s	GSM @ 8 kHz sampling				
	24 Kb/s	ADPCM @ 6 kHz sampling				
	32 Kb/s	ADPCM @ 8 kHz sampling				
	32 Kb/s	G.726 @ 8 kHz sampling				
	48 Kb/s	μ-law PCM @ 6 kHz sampling				
	64 Kb/s	μ-law PCM @ 8 kHz sampling				
	Digitization selection	Selectable by application on function call-by-call basis				
	Playback speed control	Pitch controlled, available for 24 Kb/s and 32 Kb/s data rates. Adjustment range: ±50% Adjustable through application or programmable DTMF control				

Springware Technical Specifications (cont.)

	Αι		

Supports 11 kHz linear PCM, 8-bit mono mode (available only when running Windows)

DTMF Tone Detection

DTMF digits 0 to 9, *, #, A, B, C, D per Bellcore* LSSGR Sec 6

Programmable, default set at -45 dBm to -3 dBm per tone Dynamic range

Minimum tone duration 40 ms, can be increased with software configuration

Interdigit timing Detects like digits with a 40 ms interdigit delay. Detects different digits with a 0 ms interdigit delay.

Meets Bellcore LSSGR Sec 6 and EIA 464 requirements Twist and frequency variation

Acceptable twist 10 dB

Signal/noise ratio 10 dB (referenced to lowest amplitude tone)

Noise tolerance Meets Bellcore LSSGR Sec 6 and EIA 464 requirements for Gaussian,

impulse, and power line noise tolerance

Cut through Detects down to -36 dBm per tone into 600 Ohm load impedance Talk off

Detects less than 20 digits while monitoring Bellcore TR-TSY-000763

standard speech tapes.

(LSSGR requirements specify detecting no more than 470 total digits). Detects 0 digits while monitoring MITEL speech tape #CM 7291.

Global Tone Detection

Tone type Programmable for single or dual

Max. number of tones Application dependent

Programmable within 300 Hz to 3500 Hz Frequency range Max. frequency deviation Programmable in 5 Hz increments

Frequency resolution Less than 5 Hz

Note: Certain limitations exist for dual tones closer than 60 Hz apart.

Timing Programmable cadence qualifier, in 10 ms increments Dynamic range Programmable, default set at -36 dBm to -3 dBm per tone

Global Tone Generation

Tone type Generate single or dual tones

Programmable within 200 Hz to 4000 Hz Frequency range

1 Hz Frequency resolution

Duration 10 ms increments

Amplitude -43 dBm to -3 dBm per tone, programmable

MF Signaling

MF digits 0 to 9, KP, ST, ST1, ST2, ST3 per Bellcore LSSGR Sec 6, TR-NWT-000506

and CCITT Q.321

Transmit level Complies with Bellcore LSSGR Sec 6, TR-NWT-000506 Signaling mechanism Complies with Bellcore LSSGR Sec 6, TR-NWT-000506

Dynamic range for detection -25 dBm to -3 dBm per tone

6 dB Acceptable twist

Acceptable freq. variation Less than ±1 Hz

Call Progress Analysis

Busy tone detection Default setting designed to detect 74 out of 76 unique busy/congestion

tones used in 97 countries as specified by CCITT Rec E., Suppl #2.

Default uses both frequency and cadence detection.

Application can select frequency only for faster detection in specific

environments.

Springware Technical Specifications (cont.)

Call Progress Analysis (cont.)

Ringback detection Default setting designed to detect 83 out of 87 unique ringback tones

used in 96 countries as specified by CCITT Rec E., Suppl #2.

Uses both frequency and cadence detection.

Positive voice detection accuracy >98% based on tests on a database of real-world calls

Positive voice detection speed Detects voice in as little as 1/10th of a second

Positive answering machine detection Standard

accuracy

Fax/modem detection Preprogrammed

Intercept detection Detects entire sequence of the North American tri-tone.

Other SIT sequences can be programmed.

Dial tone detection before dialing Application enable/disable.

Supports up to three different user-definable dial tones.

Programmable dialtone drop-out debouncing.

Tone Dialing

DTMF digits 0 to 9, *, #, A, B, C, D; 16 digits per Bellcore LSSGR Sec 6,

TR-NWT-000506

MF digits 0 to 9, KP, ST, ST1, ST2, ST3 Frequency variation ±0.5% of nominal frequency

Rate 10 digits/s max., configurable by parameter

-5 dBm per tone, nominal, configurable by parameter[†] Level

Pulse Dialing

10 digits 0 to 9

Pulsing rate 10 pulses/s, nominal; 20 pulses/s for Japan configurable by parameter[†]

Break ratio 60% nominal, configurable by parameter[†]

Analog Caller Identification

Bellcore TR-TSY-000030 Applicable standards

Bellcore TR-TSY-000031

TAS T5 PSTN1 ACLIP: 1994 (Singapore) British Telecom SIN 242 (Issue 01) British Telecom SIN 227 (Issue 01)

Japan NTT CLIP

Modem standard Bell 202 or V.23, serial 1200 b/s (simplex FSK signaling)

Receive sensitivity -48 dBm to -1 dBm

Noise tolerance Minimum 18 dB SNR over 0 dBm to -48 dBm dynamic range for

error-free performance

Data formats Single Data Message (SDM) and Multiple Data Message (MDM) formats

via API calls and commands

Impedance 600 Ohm for D/4PCIU and D/PCIUF.

Matching complex impedance specified in TBR-21 for D/4PCIU-EURO

and D/4PCIUF-EURO.

ASCII or binary SDM, MDM message content Message formats

Analog Display Services Interface (ADSI)

FSK generation per Bellcore TR-NWT-000030.

CAS tone generation and DTMF detection per Bellcore TR-NWT-001273.

Hardware System Requirements

Pentium processor or compatible computer. Operating system hardware requirements vary according to the number of channels being used.

To learn more, visit our site on the World Wide Web at http://www.intel.com.

1515 Route Ten Parsippany, NJ 07054 Phone: 1-973-993-3000

INFORMATION IN THIS DOCUMENT IS PROVIDED IN CONNECTION WITH INTEL® PRODUCTS. NO LICENSE, EXPRESS OR IMPLIED, BY ESTOPPEL OR OTHERWISE, TO ANY INTELLECTUAL PROPERTY RIGHTS IS GRANTED BY THIS DOCUMENT. EXCEPT AS PROVIDED IN INTEL'S TERMS AND CONDITIONS OF SALE FOR SUCH PRODUCTS, INTEL ASSUMES NO LIABILITY WHATSOEVER, AND INTEL DISCLAIMS ANY EXPRESS OR IMPLIED WARRANTY, RELATING TO SALE AND/OR USE OF INTEL PRODUCTS INCLUDING LIABILITY OR WARRANTIES RELATING TO FITNESS FOR A PARTICULAR PURPOSE, MERCHANTABILITY, OR INFRINGEMENT OF ANY PATENT, COPYRIGHT OR OTHER INTELLECTUAL PROPERTY RIGHT.

Intel products are not intended for use in medical, life saving, life sustaining, critical control or safety systems, or in nuclear facility applications.

Intel may make changes to specifications, product descriptions, and plans at any time, without notice.

Positive Answering Machine Detection/Positive Voice Detection

These performance results were measured using specific computer systems and/or components within specific lab environments and under specific system configurations. Any difference in system hardware, software design, or configuration may affect actual performance. The results are furnished for informational use only and should not be construed as a commitment by Intel. Intel assumes no responsibility or liability for any errors or inaccuracies.

Outbound Dialing/Telemarketing

Outbound dialing systems may be subject to certain laws or regulations. Intel makes no representation that Intel products will satisfy the requirements of any such laws or regulations (including, without limitation, any regulations dealing with telemarketing). Intel, Intel Dialogic, Pentium, and the Intel logo are trademarks or registered trademarks of Intel Corporation or its subsidiaries in the United States and other countries.

Intel, Intel Dialogic, Pentium, and the Intel logo are trademarks or registered trademarks of Intel Corporation or its subsidiaries in the United States and other countries.

*Other names and brands may be claimed as the property of others.

**Average speech mandates +16 dB peaks above average and preserves -13 dB valleys below average.

† Analog levels: 0 dBm0 corresponds to a level of +3 dBm at tip-ring analog point. Values vary depending on country requirements; contact your Intel Sales Engineer.



